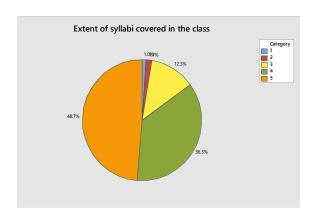
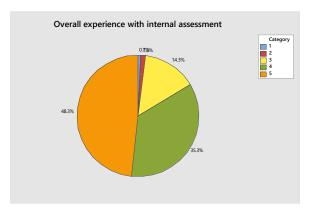
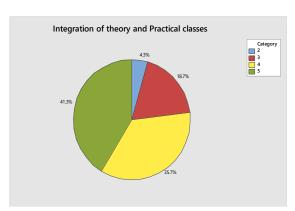
#### Curriculum

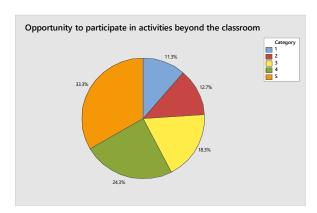




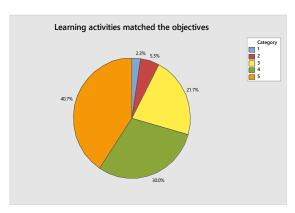
Almost 85% students responded good or very good in the context of syllabi covered in the class whereas 3% students were not satisfied with syllabi covered in the class.

Almost 83% students' overall experiences with internal assessment were good or very good whereas almost 3% students were not satisfied with overall experience in internal assessment.



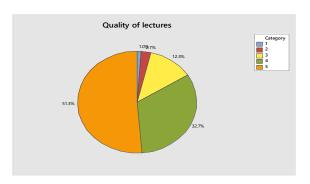


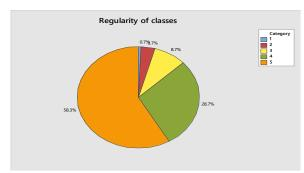
Regarding integration of theory and practical classes, almost 77% students responded above good. However, 57% students satisfied with opportunity to participate in activities beyond the classroom.



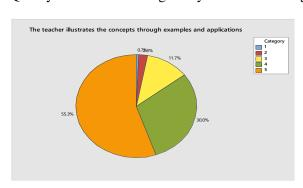
Almost 70% students rated learning activities matched the objective good or very good.

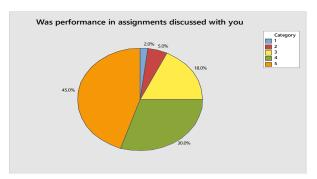
## **Teaching and Learning**



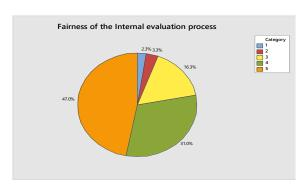


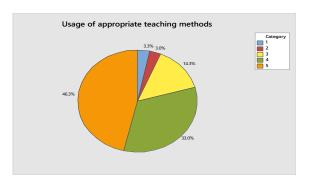
Quality of lectures and regularity of classes were good or very good to almost 84% and 86% students.



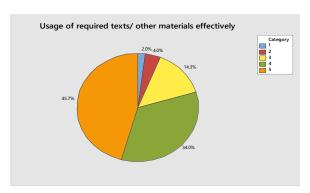


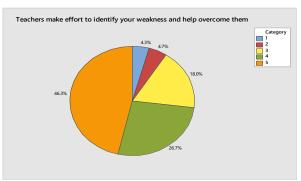
Almost 85% students and 75% students said what teacher illustrates the concepts through examples and applications and performance in assignments discussed was at least good.





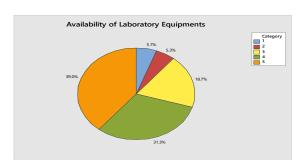
Almost 77% students said fairness of the internal evaluation process was good or very good. Usage of appropriate teaching methods was at least good to almost 80% students.

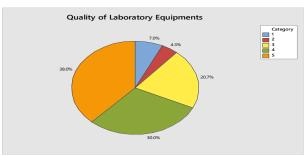




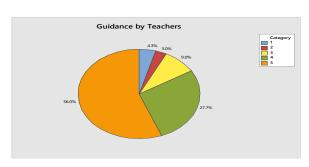
Almost 80% students responded good or very good to usage of required tests/other materials effectively. Teacher's effort to indentify weakness and help overcome them was atleast good to almost 73% students.

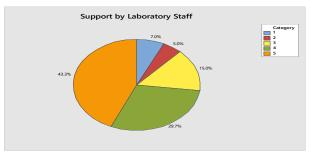
## Laboratory





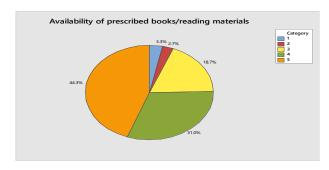
Almost 70% students responded that availability and quality of laboratory equipments are at least good.

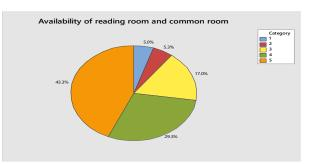




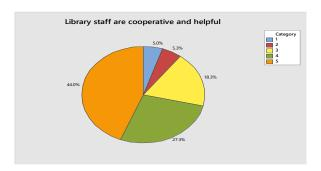
Almost 84% students responded that guidance by teachers was at least good whereas almost 72% students responded that support by laboratory staff was at least good.

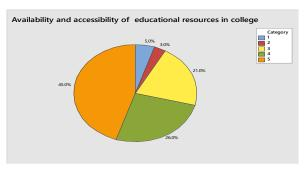
#### Library





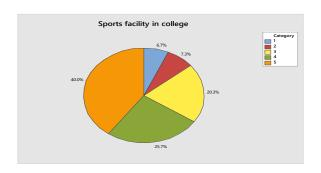
Availability of prescribed books/reading materials and reading room & common room were at least good to almost 75% and 72% students.

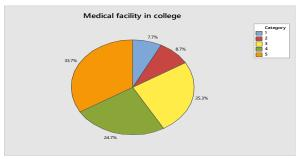




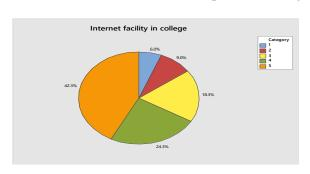
Almost 71% students responded that library staff are cooperative and helpful and availability & accessibility of educational resources in college was at least good.

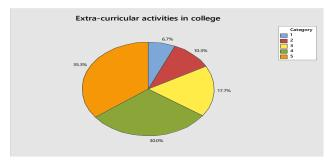
## **Student Facilities**



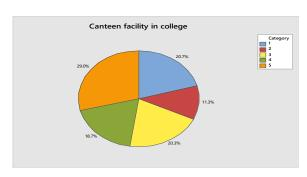


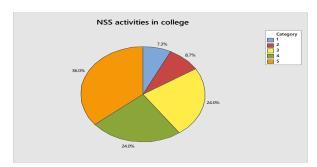
Almost 65% and 58% students responded about good sports and medical facilities in college.





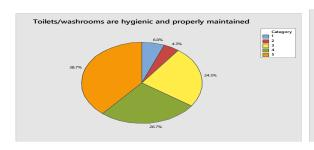
Almost 67% and 65% students responded about good internet ad extra-curricular facilities in college.

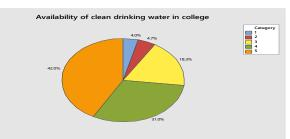




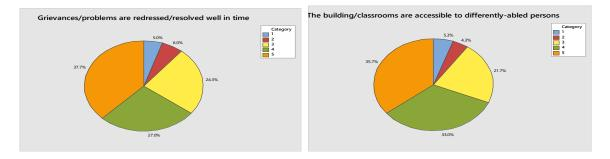
Almost 648% and 60% students responded about good canteen facility and NSS activities in college.

# **College Environment**





Toilets/washrooms was hygienic and properly maintained to 65% students and 73% students responded about good availability of clean drinking water in college.



Almost 65% students said that grievances/problems was redressed and resolved well in time and 70% students said building & classrooms are accessible to differently-abled persons was at least good.